

Fast and perfect, from planning to site

## The standard for compact units – new and improved





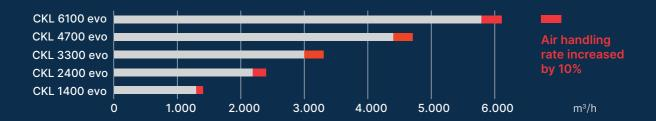
### **WOLF CKL evo**

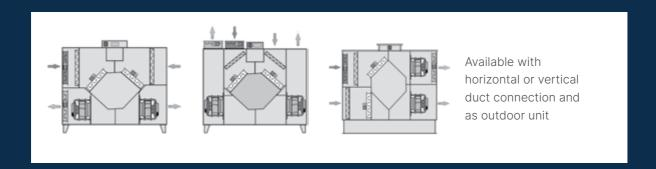
#### The standard for compact units – new and improved

#### The possibilities just keep growing

The highest quality and hygiene standards, unparalleled compactness combined with intelligent ease of installation – properties that already make the CKL compact device series a success. And the EVOlution begins: With practical, state-of-the-art new features and increased performance values, WOLF has completely revised the product series.

Thanks to the outstanding achievements of our development engineers: Higher air handling rates at the same or smaller appliance dimensions compared with the previous product line.








#### **Numerous extension options:**

- Expanded integrated control
- Even more accessories
- Increased heating output
- Equipped to satisfy all standards:
   Double filter and pocket filter module
- Monitoring of the system with simple Smartset access via app and PC



# Developed for hygienic, efficient operation and simple maintenance.





#### **Simple operation**

New touch programming unit for operating the entirely integrated control.

#### **Ice Protect**

Maximum efficiency in bypass mode thanks to Ice Protect technology




#### **Maximum efficiency**

Fans of the newest generation.

#### **Boost damper**

Unique operating modes for the very highest efficiency through clever use of circulating air with the boost damper.



### By perfectionists for experts

The most installation-friendly appliance on the market.



Extremely compact dimensions



Unique lengthwise separation for easy positioning of the larger CKL 4700 evo and CKL 6100 evo indoor units



Easy lifting makes handling at the construction site child's play



No need to drill holes in outdoor units for running supply lines



#### Heating, cooling, ventilation – all in a single package.

The Clima Split system is easy to expand and can be installed in just a few steps.





#### Indoor installation model

		CKL-iH/-iV-1400 evo	CKL-iH/-iV-2400 evo	CKL-iH/-iV-3300 evo	CKL-iH/iV-4700 evo	CKL-iH/iV-6100 evo
Nominal flow rate	m³/h	1400	2400	3300	4700	6100
Length (with/without boost damper)	mm	1525	2033	2033	2237	2237
Depth	mm	750	750	950	1360	1665
Total height	mm	1309 / 1315	1716 / 1720	1716 / 1720	1716 / 1424	1716 / 1424
Duct connection dimensions, horizontal air routing	mm	Left 612×409 / 596×206	Left 612×612 / 596×307	Left 815×612 / 799×307	Li 1222×612 / 1222×356	Li 1527×612 / 1527×356
Weight of basic unit	kg	250	360	450	645	725

iH: Indoor installation with horizontal duct connections iV: Indoor installation with vertical duct connections

#### **Outdoor installation model**

		CKL-A-1400 evo	CKL-A-2400 evo	CKL-A-3300 evo	CKL-A-4700 evo	CKL-A-6100 evo
Nominal flow rate	m³/h	1400	2400	3300	4700	6100
Length (with/without boost damper, without hood)	mm	1525	2033	2033	2237	2237
Depth (incl. roof)	mm	815	815	1017	1425	1730
Total height	mm	1455	1860	1860	1860	1860
Duct connection dimensions, horizontal air routing	mm	Left 612×409	Left 612×612	Left 815×612	Left 1222 × 612	Left 1527 × 612
Weight	kg	315	460	555	715	800

If you have any questions about this brochure, please contact us at feedback@wolf.eu

You can find a local contact on our website: www.wolf.eu/wolf-worldwide



We look forward to hearing from you.

Subject to technical modifications. Please note that only the WOLF product is shown in the images of the product. You will usually need incoming and outgoing lines which are connected to the WOLF product from the outside.

The WOLF Group makes no guarantees or warranties regarding the accuracy of this brochure. Some images show special accessories.

WOLF GmbH Postfach 1380 D-84048 Mainburg Tel. +49 (0)875174-0 Email info@wolf.eu www.wolf.eu

